BY THE END OF YEAR

Books at this level look like this.


If your child is meeting the Reading Standard by the end of Year 8...

...they will be reading at curriculum level 4.

Your child will be able to find, think about, and bring together information and ideas within and across a range of books, stories and articles. As they do this they will be able to ask and answer questions across all curriculum areas.

"The Gestapo's Most Wanted" by Feana Tu'akoi

School Journal, Part 4Number 2, 2009





Converight for the text illustrations and/or photographs is as stated in the original publication

To meet the standard your child will be learning to:

- read books:
 - with pictures, photos, boxes, diagrams, maps, charts, and graphs that relate to the story's content
 - that need explanation, such as complicated plots, high-level (teenage) themes, and abstract (nonconcrete) ideas
- choose the right skills and technologies (e.g., the Internet) to locate and use a range of stories for particular purposes across the curriculum; e.g., reading to find out information on a science or social studies topic
- use a growing range of strategies to help them when they don't understand what they are reading
- work out more difficult words by using a range of skills.

You may notice that the books your child is reading in Years 7 and 8 are sometimes the same. Your child will be doing more complex tasks with these books in Year 8.

As your child reads this story, they might:

- ask and answer questions in order to work out the risks for the main character
- describe the main character's qualities, such as courage and endurance, and bring together information to consider why she has been hailed as a hero
- make connections to the personal qualities of other people they have read about who have faced similar situations, e.g., Mahatma Gandhi or Nelson Mandela
- ask and answer questions about why these qualities are so important for resisting oppression and injustice.

Work together...

Help support your child's learning by building a good relationship with your child's teacher, finding out how your child is doing and working together to support their learning.



SUPPORTING YOUR CHILD'S READING

READING AT HOME

Support their learning



Help them find information on Internet sites for a topic your child might be studying at school.

Talk to your child about what they have been reading on the Internet. What have they learnt? What questions do they still have? Where else could they find information that would be useful?

Be a role model. Let your child

see you enjoying reading -

whether it's the newspaper,

a magazine, a comic, a

cook book or a novel. Read

magazines, newspapers and

books in your first language.

Talk to your child's teacher about available books and resources that relate to your child's interests.

Read through your child's homework tasks and questions together and talk about what they are planning to do to finish the homework.

Play card and board games as a family. Increase the challenge – it really helps children's learning.

Be positive whenever your child is reading, no matter what they are reading. Respect your child's opinion as it shows they are thinking about what they read.

Read together

Read your child a children's novel that they are interested in – try one or two chapters each day.

Get your child to listen to younger siblings doing their reading homework (this is a good chance for them to practise some of their own reading skills). You can remind them about pausing while the younger child thinks about a word they don't know, giving them help to work out the word, and giving them praise for their reading, too.

Have books, magazines, comics, newspapers and other information available for everyone in your family to read on topics that interest your child – e.g., skateboarding, surfing, fashion.

Listen together to CDs and mp3s of your child's favourite stories, books and songs.

Hunt out things to read

Take a trip to the library and help your child to find books, audio books and magazines that they will enjoy reading – e.g., books about their favourite musician, movie star, sports celebrity or other role model.

Find books or magazines that tell stories about who your child is and where they have come from.

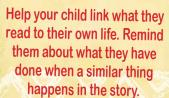
Find a difficult puzzle book to work on together.


Read and talk about advertising signs you see – talk about how the company decided on the words and the design, and who they are trying to appeal to with the advertising.

Use a map to find directions for a trip you are going on, or follow the journeys of people on travel and adventure programmes.

Get some instruction books from the library on how to plan for and make food, gifts, or toys, for family birthdays, Matariki or Christmas. Work through the instructions with your child.

Find some recipes together that your child might like to cook for a family treat. Be there to help your child as they read through the recipe, get all the ingredients and create the final result.





As parents, family and whānau you play a big part in your child's learning every day, and you can support and build on what they learn at school too.

www.minedu.govt.nz/Parents

The New Zealand Curriculum WRITING AT SCHOOL

If your child is meeting the Writing Standard by the end of Year 8...

...they will be writing at curriculum level 4.



To meet the standard your child will be learning to:

- write on their own, choosing language and a clear and logical structure that fits the purpose for writing
- use information they have found through reading, to write in their own words about a topic or theme
- write stories that are clear, short and fit the curriculum task – often including detail and/or comment supporting or explaining the main points
- create paragraphs where the ideas are clearly related and link to other paragraphs
- use complex sentences that are grammatically correct
- use basic punctuation correctly and attempt to use some complex punctuation; e.g., semicolons, colons, brackets
- use words and phrases that fit the topic, audience, occasion and purpose
- understand that they are writing for a variety of purposes and know how to do this.

Writing at this level might look like this.

My writing is called	ren		e Selling	
I wrote it tomak	e people be to make the	here that s in think the	may I flak	
One of my learning	goals was .tv	use features	at other	
achieved it/ district the and track to	goal about whe goal of the f	adjusting til	about from within the second s	
scient at claim I put to her My other learning	-e would be	t years off , el like How	court life and would you fee	ı÷

_

In this writing, the child has shown they:

- planned to write for a purpose
- are aware of their audience and what they want the reader to think about the topic
- are able to describe how they planned their writing to achieve their purpose, including the use of facts and emotional descriptions
- are able to choose words and phrases that will help them to achieve their writing purpose.

Work together...

Help support your child's learning by building a good relationship with your child's teacher, finding out how your child is doing and working together to support their learning.



SUPPORTING YOUR CHILD'S WRITING

AT HOME

Write for a reason

Help your child to:

- write a letter or an email to a newspaper editor, radio announcer or television broadcaster sharing your child's opinion on a topic of interest in the news
- start a blog/wiki on the Internet and record thoughts about your child's day to share with their friends and family
- write a proverb, family motto or pepeha and illustrate it with images from the Internet or photo albums
- develop a spreadsheet on the computer to record the progress of your child's sports team or kapa haka (or one they follow), including games played, performances given, penalties, scores, player/performer of the day
- start a writing journal to record trips and weekend activities
- take some photos using a digital camera and write a picture book for a younger child using the photos
- write a comic using drawings and graphic design to present an idea or story
- make some birthday cards, thank you notes or letters to friends and family.

Make writing fun

Get together with your child to:

- play strategy games and do word puzzles like wordfinds and crosswords
- make the weekly shopping list using supermarket flyers and finding all the bargains and savings to fit the budget

write some descriptions for items you may wish to sell using the Internet

find out about some of your family history (whakapapa) and/or family stories (pakiwaitara) and record these stories to share with other family/whānau members.

Make writing fun and use any excuse you can think of to encourage your child to write about anything, anytime.



Talk about writing with your child

- Ask them about a piece of writing they are doing at school and/or for their homework.
- Tell them about some writing you are currently doing a letter, a poem, a list for the holidays, a scrapbook, something you are doing for work or study.
- Help them to use dictionaries and thesaurus (both paper and Internet versions).

Be a role model. Show your child that you write for lots of reasons, e.g., replying to an email, writing a shopping list, invitation or letter, writing a story about your early life for your child to read.

Support your child...

As parents, family and whānau you play a big part in your child's learning every day, and you can support and build on what they learn at school too.


www.minedu.govt.nz/Parents

MATHEMATICS

If your child is meeting the Mathematics Standard by the end of Year 8...

...they will be working at curriculum level 4, solving realistic problems using their growing understanding of number, algebra, geometry, measurement and statistics.

They will be able to use multiplication strategies to solve problems using fractions, decimals and percentages. They will be able explain different ways to solve is problems at this level might look like this: problems. They will have a range of thinking strategies to help them to investigate mathematics.



With 26 matchsticks you can make 4 fish in this pattern.

How many fish can you make with 140 matchsticks?

Write an equation that gives the rule for the number of matchsticks you need for a given number of fish.

To meet the standard your child will be learning to:

- solve problems with decimals and integers using addition and subtraction
- use a range of multiplication methods to solve problems with whole numbers and fractions
- create and use tables, graphs and rules to show linear and non-linear relationships (see example problem)
- measure objects and make simple conversions between units of measure
- find perimeters and areas of rectangles, parallelograms, triangles and volumes of cuboids
- explore transformation and discuss how shapes and patterns change after a transformation
- describe locations and give directions using scales, bearings and co-ordinates
- gather and use data that gives several pieces of information (e.g., age and size)
- sort data and display in different ways, and discuss patterns and trends
- use fractions to discuss the likelihoods of outcomes involving chance.

This is a small part of the skills and knowledge your child is learning in order to meet this standard. Talk to the teacher for more information about your child's learning.

Focus on number

During Year 8, 40–60 percent of mathematics teaching time will focus on number learning.



So 140 - 8 = 132. $132 \div 6 = 22$. 22 + 1 = 23 fish.

If 'f' is the number of fish and 'm' is the number of matchsticks used, the equation for this is: 6 x f + 2 = m



Help support your child's learning by building a good relationship with your child's teacher, finding out how your child is doing and working together to support their learning.



MATHEMATICS AT HOME

SUPPORTING YOUR CHILD'S MATHEMATICS

Use easy, everyday activities

Involve your child in:

planning to help make a dish or a full meal for the family or even a community event at the hall or marae – working out the cost of making it at home

versus buying it already made, planning the preparation and cooking time – and focus on the ingredients and the amounts of fat and sugar, too.

planning what proportion of their own, or their brother's and sister's, time should be spent on tasks (like homework, sleep, TV, sport, kapa haka) to make sure there's time left for fun and family

watching documentaries, which are full of facts and information using mathematics

reading the newspaper to find articles or advertisements featuring graphs or tables which may be misleading.

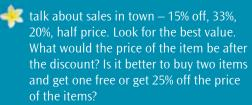
Talk together and have fun with numbers and patterns

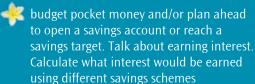
Help your child:

find and connect numbers around your home and on family outings, e.g., read the odometer on the car to see how many kilometres the car can go on a tank of petrol and how much it costs to refill to work out

The way your child is learning to solve mathematics problems may be different to when you were at school. Get them to show you how they do it and support them in their learning.

how much it costs per kilometre





work out the area of your home, sports stadium or whare nui – how many square

talk about goals and plan ahead to budget for items for themselves or for others

do complicated number puzzles.



For wet afternoons/school holidays/weekends

Get together with your child and:

play games – find new card and board games that use strategy

calculate the chance of their favourite team winning the tournament. Investigate how many points they need and work out what their competitors need as well

play outdoor games – skateboarding, frisbee, touch rugby, kilikiti, cricket, soccer, petangue, netball

plan and perform a rap, dance or waiata a ringa and draw up the outline of the dance steps on graph paper

make a present or gift for someone using scrapbooking, kōwhaiwhai, quilting, doing tivaevae, collage, painting, carving, knitting, sewing or carpentry

plan for when you have saved \$10/\$20/\$30 - what would be the best use of that money for a day out?

Being positive about mathematics is really important for your child's learning - even if you didn't enjoy it or do well at it yourself at school.

Talk with your child's teacher to understand what they are learning in

mathematics and what

the learning is in the

homework they're doing.



Support your child...

As parents, family and whānau you play a big part in your child's learning every day, and you can support and build on what they learn at school too.